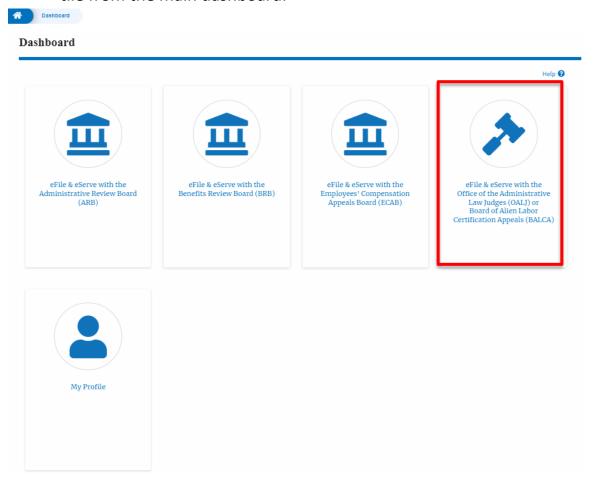


HOW TO REQUEST ACCESS TO CASES?

1. Click on the eFile & eServe with the Office of the Administrative Law Judges (OALJ) or Board of Alien Labor Certification Appeals (BALCA) tile from the main dashboard.

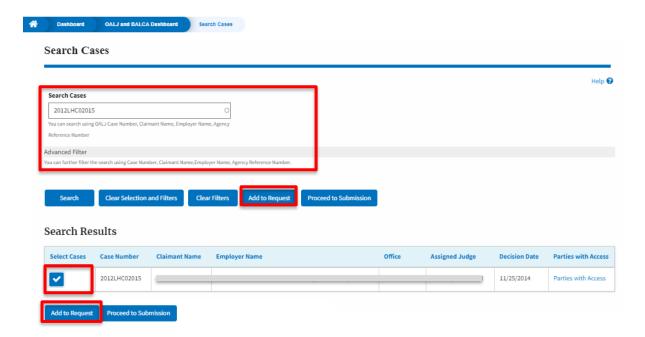


2. Click on the Request Access to Cases button.



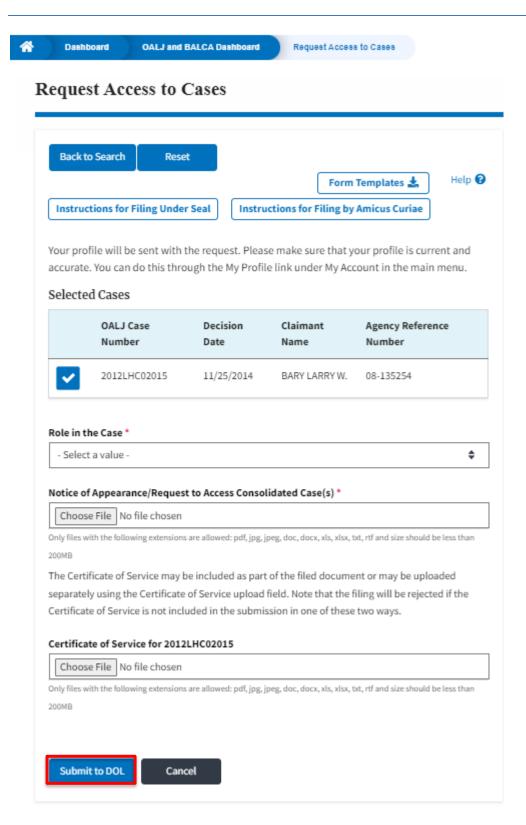


3. Search any case and click on the **Add to Request** button that is displayed only if one of the cases is selected.



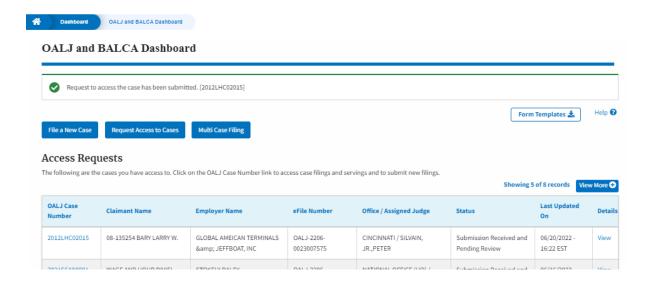
4. Request access to the case by filling out the mandatory fields and selecting the required organization and clicking on the **Submit to DOL** button.



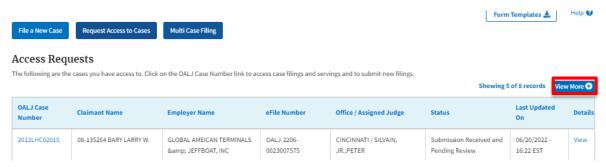


5. The requested case will be shown in your **My Access Requests** table with the SUBMITTED status along with a confirmation message.

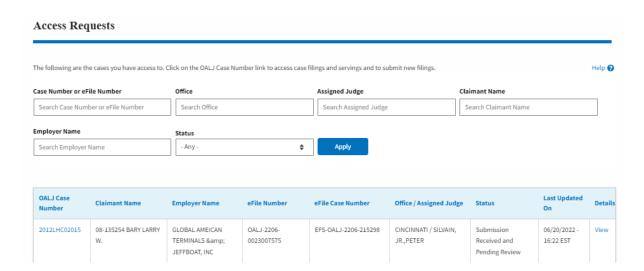




6. Click on the **View More** button to view all the access requests.

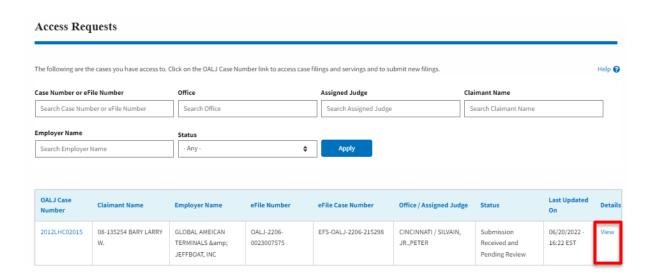


7. All the requested cases will be listed on the My Access Requests page.



8. Click on the **View** link under the **Details** column header to view the access request details.





9. The user has displayed the details in a popup and can download them by clicking on the documents which are submitted by the user.



eFile Number	eFile Status	Comment	Updated On
OALJ-2206-	Submission Received and	Request to access the case has been submitted.	06/20/2022 -
0023007575	Pending Review		16:22 EST