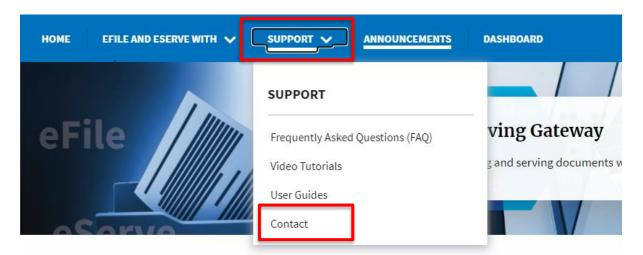


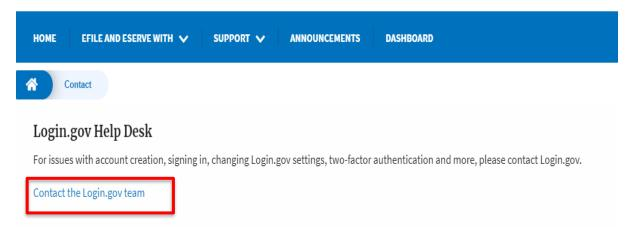
HOW TO CONTACT THE SUPPORT TEAM FOR LOGIN RELATED ISSUES

1. From the main menu, click on the **Support tab** and select the **Contact** submenu.



2. For issues with account creation, signing in, changing Login.gov settings, two-factor authentication, and more, please click on the hyperlink provided

contact the Login.gov team.

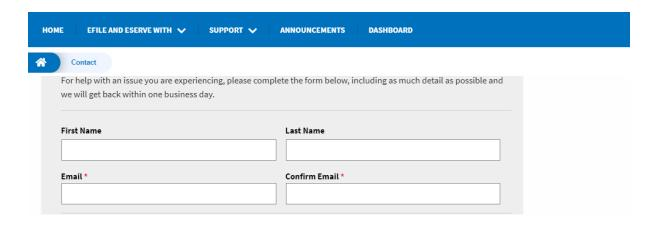


And you will be redirected to the concerned site

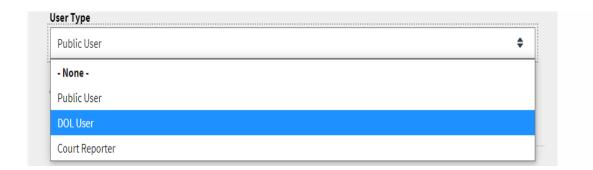


HOW TO CONTACT THE SUPPORT TEAM FOR EFILE AND ESERVE SITE-RELATED ISSUES

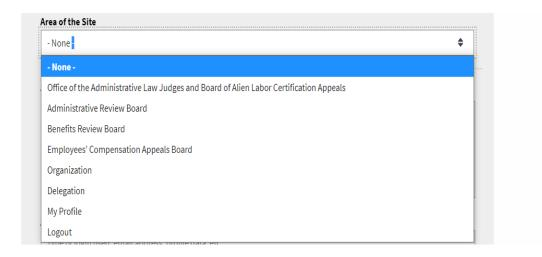
- 1. From the main menu, click on the **Support tab** and select the **Contact** submenu.
- 2. Start filling out the form by entering your First Name, Last Name and Email ID.



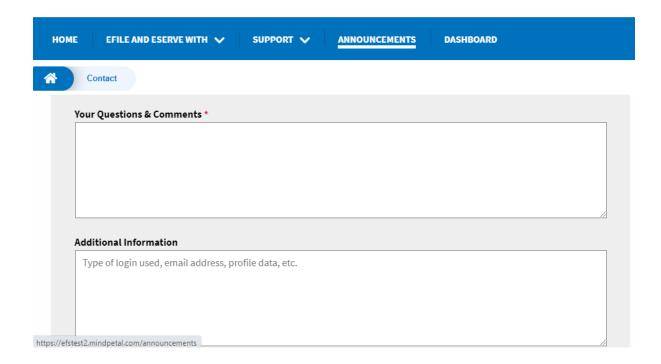
3. Next, select your User type and Area of the Site that you need help with.







4. Fill in your questions, concerns, and comment in the box provided. Also provide any additional info you may have to convey to the support team like the type of login, email address, profile, data, etc. Provide as much information as possible to aid in quick redressal.





5. Once you have filled in all the details above click on **Submit** button beneath the form. Use the **Reset** button to clear the form.

