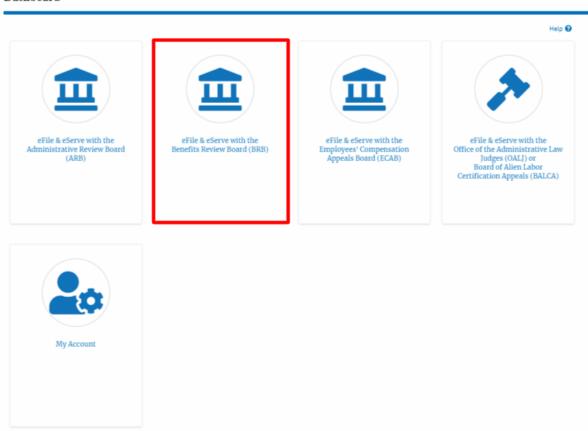


eFile and eServe

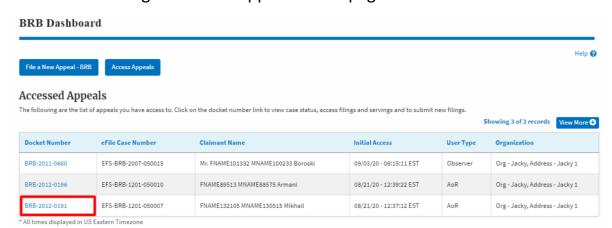
HOW TO REMOVE DELEGATION ACCESS IN AN APPEAL IN BRB?

1. Click on the BRB tile from the main dashboard.

Dashboard



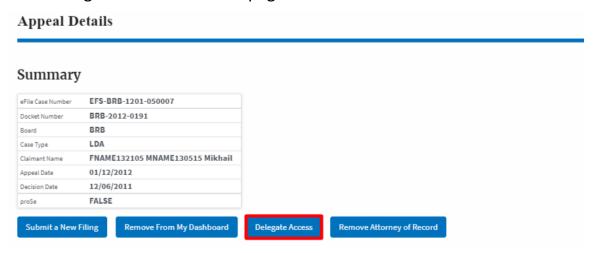
2. Click on the approved <Docket Number> link with usertype **AoR**. The user is navigated to the appeal details page.



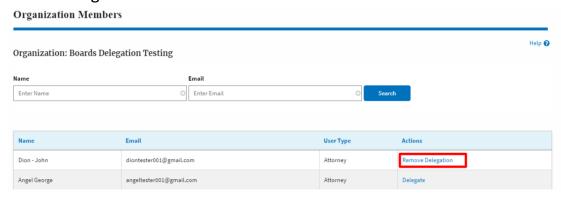


eFile and eServe

3. Click on the 'Delegate Access' button. User is navigated to the 'Organization Members' page.



4. From the **Organization Members** table displayed, click on the **Remove Delegation** link under 'Actions' table header against the user to remove delegation.



5. The remove delegation confirmation will be displayed. Also the "Remove Delegation" link against member changes to "Delegate".

